
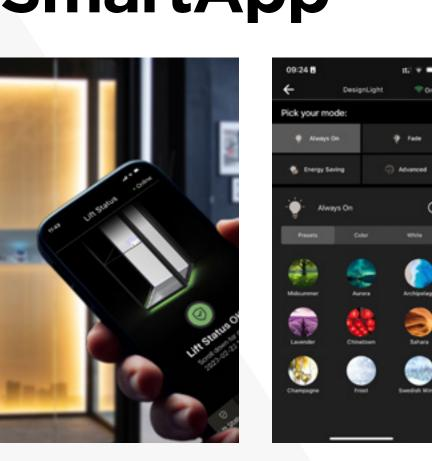
Aritco HomeLift

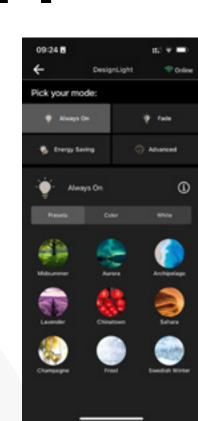
Aritco HomeLift comes with luxury design features like the DesignWall, a backlit wall with selected art from prominent Scandinavian designers or you can select your own personal picture. It also includes Design-Light, with state-of-the-art lighting that you can control via the SmartLift app. Select between white cool and white warm light and colored light. The ceiling has two light pattern to select from, Stars and Sphere. The lift is equipped with our SmartSafety system, with safety features that anticipate situations and prevent accidents. The covering panels can as option be customized and covered with a plastic film (Design-Panels) that makes them look like either wood (Pine, Oak or Mahogany) or concrete.


DesignWall




SmartApp








Stars (Standard)













FLOOR

The floor of the lift adds an extra touch to the design. You have a number of handpicked floors to choose from that matches the colours and the DesignWall of the lift. Your own personal choice is also possible.



















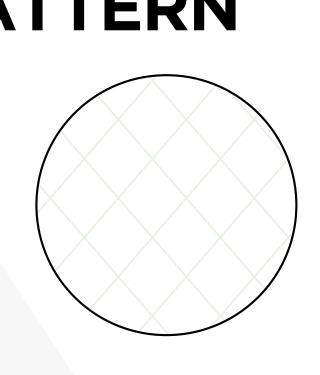
GLASS



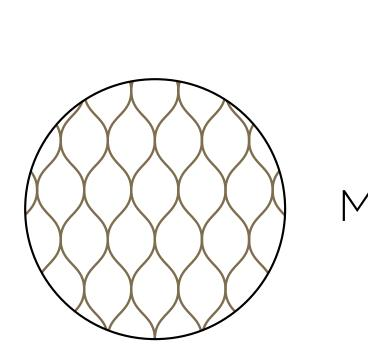


GLASS PATTERN

Option on standard glass







Mesh

LIFT COLOR

By making some of your own choices for your lift, it will fit perfectly into your interior or turn it into a spectacular piece of furniture. We know that every home looks different and understand that you want to design your lift so it matches all parts of your home.

























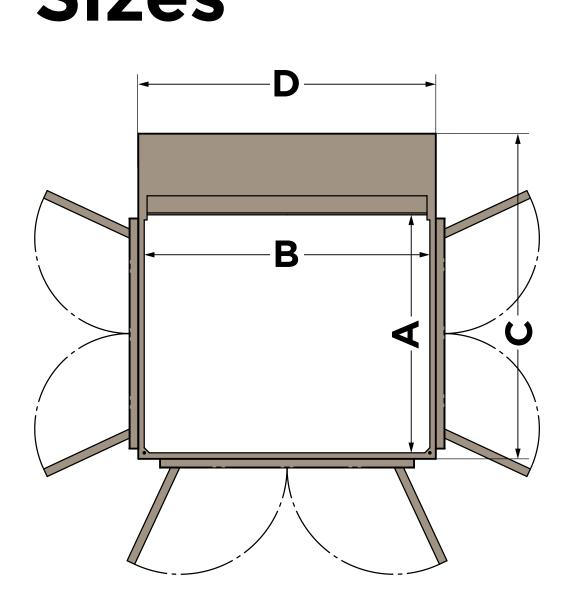








Sizes



MODEL	CARRIER SIZE (AXB)	EXTERIOR DIMENSIONS (CxD)	RATED LOAD
S5	600 x 830 mm	966 x 880 mm	250 kg / 2 persons
S8	1000 x 830 mm	1366 x 880 mm	250 kg/3 persons
S9	1100 x 830 mm	1466 x 880 mm	250 kg/3 persons
S12	1000 x 1200 mm	1366 x 1250 mm	400 kg/5 persons
S15	1100 x 1400 mm	1466 x 1450 mm	400 kg / 5 persons

Intended use

Installations in private homes Indoor installation environments

Technical compliance

European Standard EN 81-41

European Machine Directive 2006/42/EC

Drive system

Patented screw-and-nut system Max 0.15 m/s i nside Europe

Max 0.30 m/s outside Europe

Rated speed **Emergency**

Battery-powered

Travel height

lowering

500-15 000 mm inside Europe 500-18 000 mm outside Europe

Min. 2 225 mm to Top height 4 000 mm

Number of floors

2 to 6 floors

Installation

Recessed installation 37 mm below floor level Installed directly on the floor with a ramp

One-touch operation (press one time) for installations outside Europe

Operation

Hold to run (press and hold)

and a 10-year drive technology warranty.

230 V 1-phase

Power supply

Warranty

400 V 3-phase Aritco HomeLift comes with a 5-year product warranty



